

Selection of Genealogy Programs & Services

R.E. (Bob) Butler

rebutler@storm.ca

14 May 2022

Genealogy Objectives

Build Family Tree

- What are your roots?
- Who are your cousins?
- Legacy for your children.

Publish

- Record your family's accomplishments.
- Help other researchers.

Contact Distant Relatives

- Shared information
- Travel Interest

Control Costs

– How much do you want to spend?

Family Tree Location - On PC or On-line?

	On Your Personal Computer PC Genealogy Programs	On the Internet On-Line Genealogy Services
Features		
Searching Records or Other Trees	From Tree & browser	From Tree
Hint System	While on line	Yes, Even when logged off
Common Ancestors from DNA		Part of hint system
Documenting sources	Manual or Web copying	Attaching records more efficient
Graphs and Reports	Very Good	Very Limited
Publication	Separate	Automatic - Incremental
Contacting Distant Relatives	Identify common individuals	Identify and Contact
Others Find & Contact you	No	Yes
Privacy	Yes	Private or Public (not living)
Backup	User File Copy	Automatic by Service Company
Cost	One Time US \$35 to 80	Ongoing - \$10 to \$25/month
Access after stop paying	Complete	Very Limited

On-Line Genealogy Services

Jan 2022

https://www.toptenreviews.com/best-genealogy-websites http://www.exploringlifesmysteries.com/best-genealogy-sites

Top Ten Reviews - Ranking	1	2	3	4	5
		_	_	-	
			Λ	무겁다	
	TKO H				Find my past
				V	y past
		_			
	Ancestry	MyHeritage	Archives	FamilySearch	Findmypast
Exploring Lifes Mysteries - Rank	1	2	4		3
Searchable Records	27 Billion	16 Billion	11 Billion	6 Billion	4-8 Billion
Countries Documented	80	65		>100	6
Canadian Record Sets	1391	153	Few	Many	242
Canadian Vital Stats - BMD	29/30	10/30			11/30
Hint System	Good	Slower, Trees			Yes
Family Trees On-Line	> 100 million	83 million	Yes	Many - Shared	Yes
DNA Testing	AncestryDNA	MyHeritageDNA	AncestryDNA	No	LivingDNA
Cost - Premium/Best	Cdn\$ 260/year	Cdn\$ 269-389/year	US\$ 10/mo	Free	US\$ 15/mo
	2 weeks free	250 people max free			pay as you go
	monthly rates	only annual			
Main Reason to Chose	Most Effective			Many Records	UK & Irish Records

PC Genealogy Programs Feb 2022 On-Line Review of Synchonization

https://www.yourdnaguide.com/ydgblog/family-history-software-sync-online-trees

	Ancestral Quest	Family Historian	Family Tree Builder	Family Tree Maker	Legacy Family Tree	RootsMagic	
Windows/Mac	Both	Windows	Both	Both	Windows	Both	
Free basic version available?	Yes!	No, but 30 day free trial	Yes!	No	Yes!	Yes!	
Gives you hints to find genealogy records on	Ancestry FamilySearch Findmypast MyHeritage	Findmypast MyHeritage	MyHeritage	Ancestry FamilySearch	FamilySearch FindMyPast MyHeritage	Ancestry FamilySearch Findmypast MyHeritage	
Initial export from FamilySearch tree?	Yes!	No	No	Yes!	Yes!	Yes!	
Syncs with (two- way updates)	FamilySearch		MyHeritage	Ancestry	FamilySearch	Ancestry FamilySearch	

MyHeritage future sync

PC Genealogy Programs Key Features

Free Standing Programs	Legacy Family Tree	Family Historian	Family Tree Maker	RootsMagic	Family Tree Heritage
Versions:	L9	FH7	FTM2019	RM8	Gold
Windows	Y	Y	Υ	Υ	Y
Mac	N	N	Υ	Υ	Υ
Research Data Access - All On-Line Resour				can be transferred r	nanually.
In addition, each of these PC genealogy progr			•	transfer is easier	
Direct Access to On Line Services and Web	Hints (Number of Hir	nts - Canadian Test		•	
Ancestry	-	-	8 Rec + 6 Trees	8 Rec + 6 Trees	-
MyHeritage	1 Record + 3 Trees	1 Rec + 3 Trees	-	1 Rec + 3 Trees	-
Family Search	0		4 Trees	6 Records	?
Findmypast (mainly UK)	1 Record + 3 Trees	1 Record	-	1 Record	-
Genealogy Bank (mainly USA)	0	-	-	-	-
Tree Synch	Family Search	?	Ancestry (Full tree) Ancestry (Indiv)	?
	MyHeritage-future				
Charts & Reports	45	43	35	35	
Cost Full Version - US \$	US \$35	US \$70	US \$80	US \$40	US \$50
	Free basic version	30 day trial		Free basic version	(Other versions)
Main Reason to Choose	Charts & Reports	Ease of Use	Research	Research	
	Sync MyHeritage	(personal)	Sync Ancestry	Compare 2 DB	

Recommended Computer Tools & Services Conventional Genealogy – (Before DNA)

- □ Low Cost Starter PC program, free Internet sources
 - Never on-line: Legacy
 - Some day on-line: Family Tree Maker (with Ancestry)
 - Legacy (future with MyHeritage)
- ☐ Mid Cost Starter Ancestry, no PC Program
 - Local Ancestry Subscription & Free Internet
- Most Capable Both PC & Ancestry Synchronized
 - Ancestry World Wide Subscription,
 - Family Tree Maker & Free Internet.

DNA Tests for Genealogy

- now routine, and can be very effective

DNA Test Types

- Autosomal DNA Tests
 - Ethnicity
 - DNA Matches
- Y chromosome
- Mitochondrial
- Segment Analysis

mainly for fun

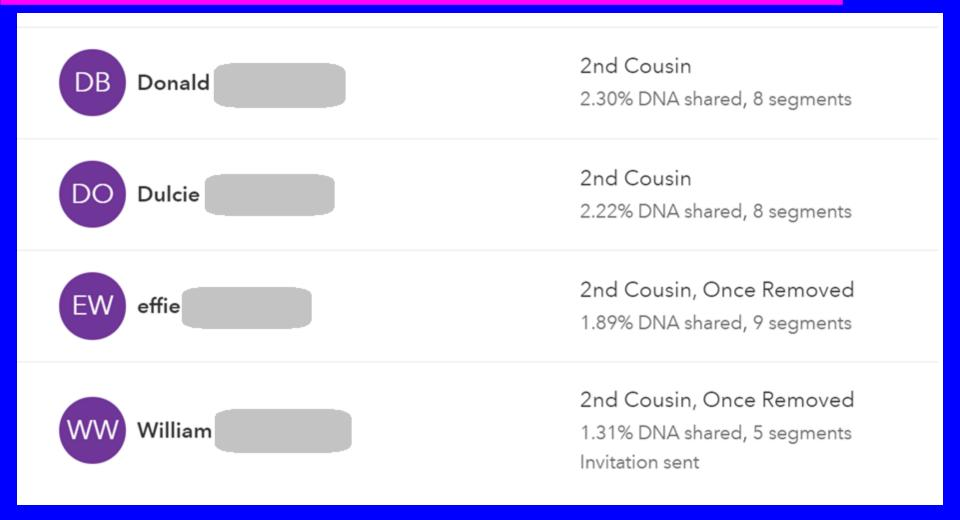
tree building

male line (Advanced)

female line (Advanced)

(Advanced)

Autosomal DNA Matches 23andMe Match List

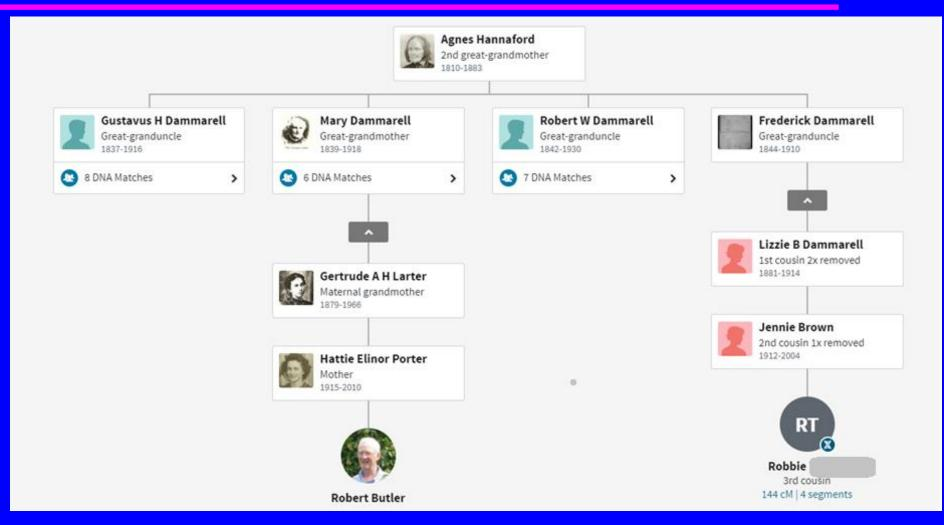


Autosomal DNA Matches centiMorgan Match Size vs Kinship

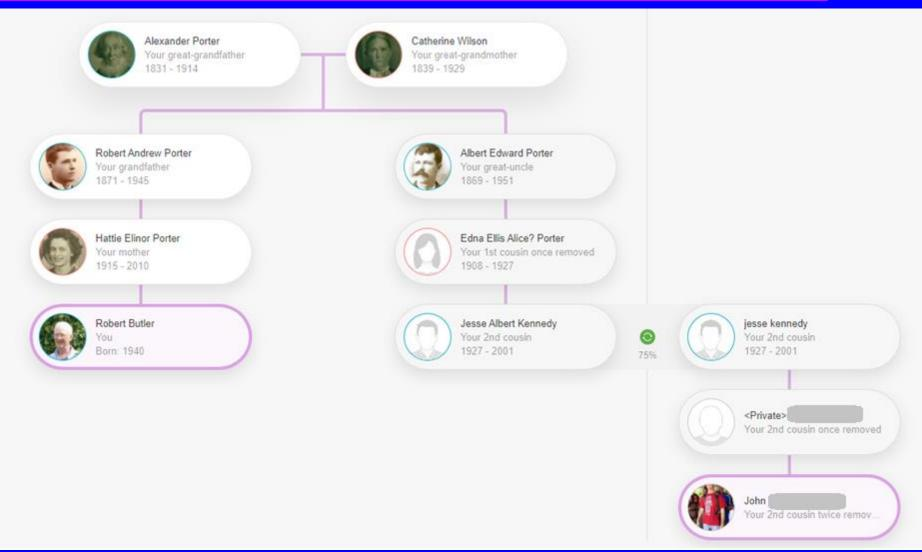
Relationship	Expected Average DNA %	Expected Average DNA cM	Measured Average DNA cM *	Common Ancestors	Gens Back To Common Ancestors	Common Ancestor Possible Birth Year
Parent	50	3400	3487			
Sibling	50	3400		Parents	1	1940
Sibling (Excluding Doubles)	37.5	2550	2629	Parents	1	1940
Nephew or Niece	25	1700	1750	Parents/Grandparents	1.5	
Uncle or Aunt	25	1700	1750	Parents/Grandparents	1.5	
First Cousin	12.5	850	874	Grandparents	2	1910
First Cousin once removed	6.25	425	439		2.5	
Second Cousin	3.13	213	233	Great Grandparents	3	1880
Second Cousin once removed	1.56	106	123		3.5	
Third Cousin	0.78	53	74	GG Grandparents	4	1850
Third Cousin once removed	0.39	27	48		4.5	
Fourth Cousin	0.19	13	35	GGG Grands	5	1820
Fourth Cousin once removed	0.1	7	28		5.5	
Fifith Cousin	unreliable	3	25	GGGG Grandparents	6	1790

^{*} Shared cM Project

Autosomal Matches - Ancestry Common Ancestors: ThruLines



Autosomal Matches – My Heritage Common Ancestors: Theory of Family Relativity



Autosomal DNA Matches

Jan 2022

- Same person (British & Irish), 5 Companies

		23andMe	FamilyTree DNA	ancestryDNA	() MyHeritage ▷N ∧	CED [GED]
Number of Customers		12 million	1.4 million	19 million	5.2 million	1.2 million
Minimum Match (about 50% fa	lse) cM	5	7	7	8	7
Total Matches reported		1509 * ¹	5,004	23,980	11,234	> 10,000
Matches (mostly true)	20 cM or more	1501	284	1,334	1,339	346
Quality Matches (most useful)	35 to 600 cM * ²	150	22	266	96	36
Matches with known common		21* ³ n/a	5* ³ n/a	61 * ³ > 140 Thrulines	13 * ⁴ 16 ToFR + many SM ³	11 * ⁶
Shared Matches	ts of trees	Yes	Yes	Yes	Yes	Yes
Match Size between Shared Ma	atches	Yes	No	No	Yes	Yes
Conventional Genealogy		No	No	Yes	Yes	No
Ongoing Subscription Cost for effective match identification		No	No	Yes	Yes	No
* Notes	1. Limited to 15	09 matches		4. Mainly Theory of	Family Relativity	
	_	amily History Fanati			ot all common ancest	
	3. Trees by Ance	estry Matches & Thru	ilines	b. Wost matches fr	om Ancestry test data	1

Genetic Genealogy Web Sites Family History Fanatics Rating

https://youtube.com/watch?v=DiZmj-9yybo&feature=share

Weighting				0.3	0.15	0.2	0.15	0.2	
	Database Size	QM/M	Genealogy Activity	Effective Size	Effective QM	Triangulation	Transfer	X-factor	Total Score
MyHeritage	6	16.3	0.55	3.3	8.97	2	1	2	3.28
GEDmatch	1.75	14.3	0.62	1.1	8.87	3	2	3	3.16
Ancestry	20	15.6	0.4	5.2	6.24	0	0	1	2.70
Family Tree DNA	1.75	19.4	0.55	1.0	10.67	1	1	2	2.64
23andMe	12	16	0.25	3.0	4.00	2	0	2	2.30
LivingDNA	0.75	26.7	0.25	0.2	6.68	0	2	0	1.36
				1.56	1.6005	0.6	0.3	0.6	

- \square M = Database size millions of tests
- □ QM = Quality Matches 35 to 600 cM
- ☐ Genealogical Activity See website partly related to trees.
- X-factor related to tools
- Results based on Arbitrary Parameters and Factors.

Genetic Genealogy Web Sites Rating Based on Common Ancestors Identified

- Match data for REB Canadian of English, Scottish & Irish Descent
- Match identification based on Family Tree with 4200 people
- □ No testing at GEDmatch. Included for comparison of results
- Common Ancestors Identified mainly dependent on Quality Matches

	Data Base	Total	Matches	Quality	QM/M	Trees > 2	25 people			Common
	Size M	Matches	>20 cM	Matches	per million	Number	Trees/QM	Hints	Hints/QM	Ancestors
				35-600 cM			%		%	Confirmed
Ancestry	20	24062	1337	266	13.3	101	38	64	24	61
MyHeritage	6	11234	1339	96	16.0	41	43	9	9	13
23&Me	12	1512	1500	150	12.5	0	0			21
FTDNA	1.75	5004	284	22	12.6					5
LivingDNA	0.75	pending			0					
GEDmatch	1.75	?	346	36	20.6					11

DNA Testing Companies Feb 2022

https://isogg.org/wiki/Autosomal_DNA_testing_comparison_chart

	23andMe	FamilyTree DNA	ancestryDNA	() MyHeritage ▷N∧
I. Conventional Genealogy				
Records, billions			27	16
Ongoing Subscription Cost Cdn \$/year			260	269-389
REB Rating			9/10	7/10
II. DNA Genealogy				
Number of Customers	12 million	1.4 million	19 million	4.5 million
Autosomal DNA Test & Shipping Cost	CDN \$149	CDN \$115	CDN \$149	CDN \$139
Y DNA & mtDNA Tests (extra costs)		Yes		
Personal Ancestry/Ethnicity (ISOGG Rating	7/10	3.5/10	5/10	5/10
DNA Genealogy (REB Rating - Brit & Irish)	5/10	5/10	9/10	7/10
III. DNA Segment Analysis				
Match & Segment Lists	Yes	Yes	No	Yes
Chromosome Browser	Yes	Yes	No	Yes
Triangulation	Yes	Partial	No	Yes
DNA Segment Analysis Rating	7/10	6/10	0/10	8/10
Main Reason to Choose	Health & Trait Report	Y & mt Tests	Best Trees	Good Overall
	Personal Ancestry	Projects	& Matching	Good Tools

Recommended Computer Tools & Services

- Conventional Genealogy including DNA

Ethnicity Only

ISOGG Recommendation 23andMe

UK roots (more detail)
 Living DNA

Matches & Common Ancestors

Requires Family Trees

For most Common Ancestors Ancestry

For advanced Segment analysis
 My Heritage

 Others are useful to add matches that tested elsewhere but are not adequate by themselves without a tree building capability.

Questions?

Backup Slides

Ethnicity Comparison

Autosomal Ethnicity Estimates

- same person, different companies

Apr, 2022

	Great Great	at Great Grandparents				FamilyTree DNA		ancestry	DNA	MyHeritage ▷N∧	Living DNA
			2019	2021	2019	2021	2019	2021	2022	2019 - 2022	2022
			2019	& 2021	2019	& 2021	2019	2021	2022	2019 - 2022	2022
English	11.5	71.9					87	54	46	11.4	36.2
Scottish	2	12.5						30	39	0	38.9
Welsh	0	0						0	0		1.3
English Welsh & Scottish	13.5	84.4				81		84	85	11.4	76.4
Irish	2	12.5				0		11	10	0	2.4
Irish, Scottish & Welsh	4	25.0					13	41	49	0	42.6
Great Britain & Ireland	15.5	96.9	67.5	81.3	69	81	100	95	95	11.4	78.8
Northwest & Central Europe	0.5	3.1	19.6	7.2	17	10.0		with Englis	h	88.6	21.1
German & Franch			7.5	2.5							
Scandinavian			3.7	7.5		8		5 Sweden	5 Swe+Den	0	
South & East Europe			1.6	1.2	11					0	
European Jewish						< 1				0	
Total	16.00	100	100	100	97	99	100	100	100	100	100

Ethnicity - Living DNA

